SCIENTIFIC REPORTS

Received: 24 October 2018 Accepted: 16 May 2019 Published online: 03 June 2019

OPEN Aeolian abrasion of rocks as a mechanism to produce methane in the Martian atmosphere

E. Safi¹, J. Telling¹, J. Parnell², M. Chojnacki³, M. R. Patel ⁴, J. Realff¹, N. J. F. Blamey⁵, S. Payler⁶, C. S. Cockell 6, L. Davies⁷, I. M. Boothroyd⁸, F. Worrall⁸ & J. L. Wadham⁷

Seasonal changes in methane background levels and methane spikes have been detected in situ a metre above the Martian surface, and larger methane plumes detected via ground-based remote sensing, however their origin have not yet been adequately explained. Proposed methane sources include the UV irradiation of meteoritic-derived organic matter, hydrothermal reactions with olivine, organic breakdown via meteoroid impact, release from gas hydrates, biological production, or the release of methane from fluid inclusions in basalt during aeolian erosion. Here we quantify for the first time the potential importance of aeolian abrasion as a mechanism for releasing trapped methane from within rocks, by coupling estimates of present day surface wind abrasion with the methane contents of a variety of Martian meteorites, analogue terrestrial basalts and analogue terrestrial sedimentary rocks. We demonstrate that the abrasion of basalt under present day Martian rates of aeolian erosion is highly unlikely to produce detectable changes in methane concentrations in the atmosphere. We further show that, although there is a greater potential for methane production from the aeolian abrasion of certain sedimentary rocks, to produce the magnitude of methane concentrations analysed by the Curiosity rover they would have to contain methane in similar concentrations as economic reserved of biogenic/ thermogenic deposits on Earth. Therefore we suggest that aeolian abrasion is an unlikely origin of the methane detected in the Martian atmosphere, and that other methane sources are required.

The Mars Science Laboratory Curiosity rover has measured background levels of atmospheric methane a metre above the Martian surface of 0.41 ± 0.16 ppb/sol with spikes of up to 7 ppb^{1,2}. Ground-based observations suggest larger methane spikes (plumes) with an average peak of 33 ppb and a maximum value of 45 ppb³. The UV irradiation of meteoric-derived organic matter within surface sediments appears to be one of the most plausible mechanisms for producing low background levels of methane^{4,5}. However, the cause(s) for seasonal changes in methane background levels and methane spikes remain enigmatic. Additional proposed sources of methane include hydrothermal reactions with olivine^{6,7}, organic breakdown via meteoroid impact^{4,8}, release from gas hydrates9, or biological production6,10. It has also been suggested that the release of methane from fluid inclusions in basalt during aeolian erosion could release detectable methane to the Martian atmosphere¹¹, yet to date, there has been no quantitative estimate of this flux. Further, the potential for the aeolian abrasion of sedimentary rocks to produce the methane concentrations detected by Curiosity and ground-based observations is completely unexplored, despite the presence of abundant sedimentary rocks on the Martian surface, including Gale Crater¹².

Due to the current lack of significant liquid water, it is likely that aeolian abrasion has been a dominant mechanism of surface weathering on the Martian surface for the last 3 billion years¹³. The average erosion rate on Mars between the Hesperian and present are many orders of magnitude lower than those on Earth, of the range 1×10^{-5} -0.01 µm yr⁻¹¹⁴. More recent examination of HiRISE time-lapse images have suggested far higher rates of local abrasion underneath active sand dunes that can match those in some arid regions on Earth. Inter-dune field abrasion rates of local basaltic bedrock are in the range of $0.1-50 \,\mu m \, yr^{-1.15,16}$. Importantly, many terrestrial

¹School of Natural and Environmental Sciences, Newcastle University, Newcastle, NE1 7RU, UK. ²School of Geosciences, University of Aberdeen, Aberdeen, AB24 3FX, UK. ³Lunar and Planetary Laboratory, University of Arizona, Arizona, AZ, 85721-0092, USA. ⁴School of Physical Sciences, Open University, Milton Keynes, MK7 6AA, UK. ⁵Department of Earth Sciences, University of Western Ontario, Ontario, ON, N6A 3K7, Canada. ⁶School of Physics and Astronomy, University of Edinburgh, Edinburgh, EH9 3FD, UK. ⁷School of Geographical Sciences, University of Bristol, Bristol, BS8 1SS, UK. ⁸Department of Earth Sciences, Durham University, Durham, DH1 3LE, UK. Correspondence and requests for materials should be addressed to J.T. (email: jon.telling@newcastle.ac.uk)

minerals and rocks contain gases trapped in discrete inclusions, fractures or within the grains themselves (intragranularly)^{11,17}. This includes not only igneous rocks, such as basalts, but evaporites and mudstones, all of which are exposed on the Martian surface^{12,18}. A recent analysis of a range of Martian meteorites has confirmed the presence of methane gas trapped within Martian basalt inclusions, with coincident concentrations of other gases indicating a Martian origin rather than later terrestrial contamination¹⁹. Methane in terrestrial basalts (and by analogy Martian basalts) most likely derives from a combination of original magmatic methane and methane generated through water-rock interactions at elevated temperatures^{19,20}. In contrast, methane preserved within sedimentary deposits formed in surface environments on Earth, typically has a biogenic origin (from the local activity of *in situ* methanogenic bacteria living within the sediments of the primary evaporitic environment) and/ or a thermogenic origin (resulting from the thermal alteration of biological organic matter)²¹.

On Earth the release of methane from fluid inclusions is a negligible component of atmospheric methane. This is due to the far greater fluxes of methane from extant biology²¹, anthropogenic sources²¹, thermogenic sources²¹, and to a smaller extent abiogenic sources from active volcanism and hydrothermal activity²¹. On present day Mars, however, there is greater potential for fluid inclusion release to have a significant impact on atmospheric chemistry. This is owing to the combination of far lower atmospheric pressures (approximately 7–10 mbar²²), meaning the escaped methane would be less diluted, with very low background methane concentrations (sub ppb) in the Martian atmosphere^{1,2,19}. Additionally, there is a lack of evidence for present day substantial methane fluxes from biogenic, thermogenic or abiogenic sources²³.

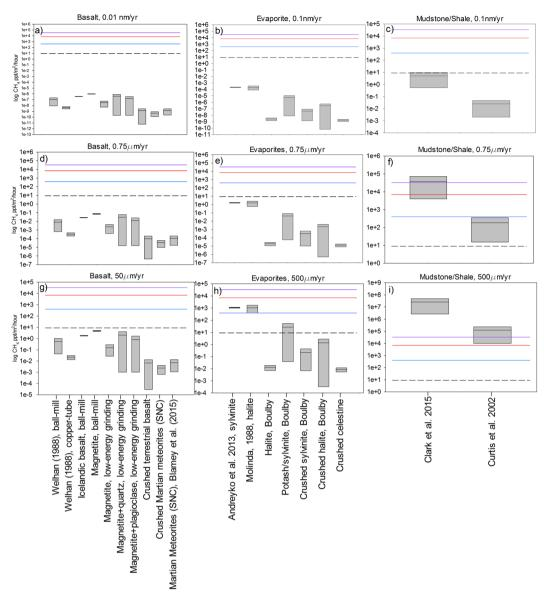
Here, via unpublished and previously published laboratory measurements, we estimate the potential production of methane in the Martian atmosphere from the release of methane within fluid inclusions via aeolian abrasion.

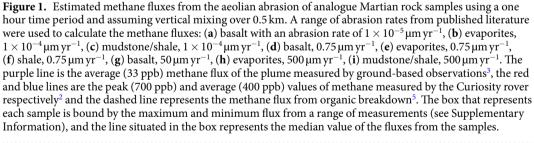
Estimation of methane fluxes from aeolian abrasion at varying time-scales. We estimate methane fluxes from aeolian abrasion by combining estimates of a range of current Martian surface abrasion rates $(\mu m \ yr^{-1})$ with published and newly determined methane contents $(nmol \ g^{-1})$ from a range of SNC meteorites and analogue terrestrial rocks. For basalt, we used abrasion rates of $1 \times 10^{-5} \mu m \ yr^{-1}$ as measured by Pathfinder to represent average rates since the Hesperian¹⁴ and assume a tenfold greater rate of abrasion for softer layered sedimentary rocks (e.g. mudstone)¹⁵. We used an average rate of abrasion of $0.75 \mu m \ yr^{-1}$, as measured from radiometric dating by Curiosity¹², to represent long term abrasion rates in Gale Crater where Curiosity has observed background methane and methane plumes². A rate of $0.75 \mu m \ yr^{-1}$ is also representative of rates of basalt sand abrasion under actively moving sand dunes¹⁵. To represent the highest estimates of abrasion in active sand dune fields on vertical rock faces, we used $50 \mu m \ yr^{-1}$ for basalt¹⁶, and tenfold greater ($500 \mu m \ yr^{-1}$) for evaporites and mudstones/shales. The methane contents of Martian and terrestrial basalts, and terrestrial evaporites, minerals (quartz, plagioclase feldspar, magnetite) and mudstones/shales from a combination of published literature and new experiments were determined by a variety of different methods (Supplementary Methods).

We first calculated gas fluxes from aeolian abrasion for a period of one hour, assuming vertical mixing over a 0.5 km atmospheric height. These calculations are relevant for short-term (20 min to 1 hour) *in situ* measurements taken by the Curiosity Rover around Gale Crater^{1,2}. We also calculated gas fluxes integrated over 30 sols, assuming vertical mixing over the entire Martian atmospheric column. These calculations are relevant for the formation of larger scale methane plumes³ (Supplementary Methods).

Aeolian abrasion of basalt is unlikely to explain observed methane plumes. Figures 1a,d,g and 2a,d,g show the methane flux from basalt and Martian meteorite samples using three different abrasion rates over a period of 1 hour and 30 sols respectively. Over a time period of 30 sols, abrasion rates of $1 \times 10^{-5} \,\mu\text{m yr}^{-1}$ and $0.75 \,\mu\text{m yr}^{-1}$ are unable to produce sufficient methane to compete with estimates generated from the breakdown of meteoritic material by UV irradiation⁵. Even the highest abrasion rate of 50 μ m yr⁻¹ is incapable of producing concentrations of methane above the atmospheric background levels determined by the Curiosity rover (Fig. 1). Our data (Figs 1 and 2) also demonstrate that, when analysed by the same method (crush-fast scan technique), the range of methane contents of terrestrial basalts encompasses that of Martian meteorites. Therefore, it seems unlikely that Martian basalt will have substantially higher methane contents than their terrestrial counterparts, particularly given the potential for incorporation of biogenic carbon into terrestrial basalts via plate tectonic recycling. From our data, we conclude that the aeolian erosion of basaltic-type rocks and derived sand grains on Mars is an unlikely mechanism for the elevated methane concentrations detected by both ground-based observations³ and the Curiosity rover² unless there were substantially higher concentrations contained within other types of igneous rocks on Mars (e.g. peridotites²⁴).

The potential formation of methane plumes from the aeolian abrasion of sedimentary rocks. At Gale Crater, the surface geology is dominated by mudstones and sandstones¹². The mudstones are thought to represent an ancient lake environment with potentially habitable conditions¹². Clay minerals have also been identified in the east of the Arabia Terra, Nili Fossae and the southeast quadrant of Syrtis Major³. These regions represent the potential source area of the larger methane plume identified by ground-based observations. Additionally, sulphate-bearing materials have been detected by visible images obtained by the MRO High Resolution Imaging Science Experiment (HiRISE) and Context Camera (CTX)⁵ and by visible-near infrared reflectance spectra obtained by the Compact Reconnaissance Imaging Spectrometer for Mars (CRISM) from orbit stratigraphically above Curiosity's current location²⁵. The latter showed an abundance of hydration signatures interpreted as either sulphate-cemented clays or alternating thin beds of clay minerals and sulphates²⁵. The detection of sulphates in the Gale Crater and their distribution on Mars as a whole provides evidence for widespread evaporitic environments involving surface to near subsurface aqueous processes extending into the Hesperian²⁵.





Our results indicate that the aeolian abrasion of terrestrial analogue sedimentary rocks (evaporites, mudstones/shales) have the potential to produce significantly higher fluxes of methane to the Martian atmosphere compared to basalt. This is due to a combination of higher maximum methane contents and higher susceptibility to abrasion (Figs 1 and 2). For example, using the average abrasion rates of mudstones/shale at Gale Crater ($0.75 \mu m yr^{-1}$) over a time period of one hour produces, in some cases, more than an order of magnitude greater methane concentrations than the highest methane concentrations detected by Curiosity². At an elevated abrasion rate of 500 $\mu m yr^{-1}$, the most methane-rich evaporites also produce methane above measured atmospheric background levels. While such high rates of abrasion are clearly implausible averaged over the long term, they may be achievable during the abrasion of e.g. vertical faces during short duration elevated abrasion events¹⁶. On a larger scale over 30 sols, our calculations demonstrate that at an abrasion rate of $0.75 \mu m yr^{-1}$, the most methane-rich mudstone/shale terrestrial samples could even provide enough methane to exceed the fluxes required for the formation of larger plumes, as documented in the east of Arabia Terra, Nili Fossae, and the southeast quadrant of

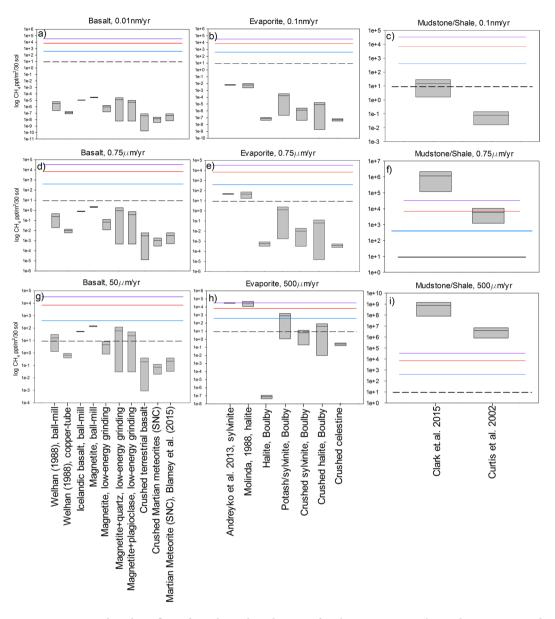


Figure 2. Estimated methane fluxes from the aeolian abrasion of analogue Martian rock samples using a period of 30 sols and assuming vertical mixing over the entire Martian atmospheric column; a - g the methane flux was calculated from: (a) basalt with abrasion rate of $1 \times 10^{-5} \mu m yr^{-1}$, (b) evaporites, $1 \times 10^{-4} \mu m yr^{-1}$, (c) shale, $1 \times 10^{-4} \mu m yr^{-1}$, (d) basalt, $0.75 \mu m yr^{-1}$, (e) evaporites, $0.75 \mu m yr^{-1}$, (f) mudstone/shale, $0.75 \mu m yr^{-1}$, (g) basalt, $50 \mu m yr^{-1}$, (h) evaporites, $500 \mu m yr^{-1}$, (i) mudstone/shale, $500 \mu m yr^{-1}$. The purple line is the average (33 ppb) methane flux of the plume measured by ground-based observations³, the red and blue lines are the peak (700 ppb) and average (400 ppb) values of methane measured by the Curiosity rover respectively² and the dashed line represents the methane flux from organic breakdown⁵. The box that represents each sample is bound by the maximum and minimum flux from a range of measurements (see Supplementary Information), and the line situated in the box represents the median value of the fluxes from the samples.

Syrtis Major³. However, as sedimentary deposits on Mars tend to be localized, even if the vertical methane fluxes were maintained over 30 sols, the concentrations documented in Fig. 2 would be greatly diluted via horizontal mixing^{1,26}.

Crucially, however, the relatively high methane fluxes from the aeolian abrasion of sedimentary rocks are obtained by the use (in the absence of other data sources) of terrestrial rock analogues that include organic-rich biogenic/thermogenic deposits. In contrast, analyses of the mudstones at Gale Crater by Curiosity have so far detected organic molecules up to only 24 ppm organic carbon^{27,28} similar to the organic content of a range of igneous Martian meteorites ($20 \pm 6 \text{ ppm}^{29}$), which, as we discuss above, are a highly unlikely source of detectable Martian atmospheric methane. Furthermore, the sum of inorganic carbon gases produced from Curiosity's evolved gas analyser only suggests a total organic content of up to 2384 ppm; similar to the organic content in fine grained sediments beneath middle portions of the South Pacific Gyre (SPG) region on Earth³⁰, rather

than the highly productive marine or lacustrine environments responsible for terrestrial economic hydrocarbon deposits³¹. Furthermore, recent gravimetric surveys suggest that Gale Crater sediments have not been buried to sufficient depths to commence the onset of methane generation via significant organic matter thermogenesis³². Therefore, it seems highly unlikely that sediments in Gale Crater could contain comparable methane contents to methane-rich terrestrial sedimentary rocks shown in Figs 1 and 2, unless the methane is produced by a very different mechanism.

One such speculative alternative mechanism for methane production is suggested by the presence of features termed 'hollow nodules' within the Sheepbed member mudstones at Gale Crater. A possible interpretation of these hollow nodules is they represent ancient gas bubbles formed during authigenic mineral precipitation³³. Subsequent geochemical modelling has indicated that sufficient hydrogen gas could be produced during authigenic magnetite precipitation to produce these gas bubbles²⁶. Combined with CO_2 this hydrogen could have generated the required redox gradient to drive potential biological methanogenesis²⁶. We note, however, that although the majority of any gas might be expected to escape during the drilling process, no elevated methane concentrations were detected during the pyrolysis of Gale Crater sediment associated with the hollow nodules³⁴.

Finally, a recent summary of aeolian activity in Gale Crater³⁵ demonstrates that elevated aeolian activity has occurred at Gale Crater in the southern summer season over the last several Martian years (between approximately Ls 180-Ls 360). The strong seasonality of sand fluxes at Gale Crater is consistent with observations at other sites on Mars; for example sand fluxes in the Nili Patera dune field in the Northern hemisphere are three times higher during the southern summer compared to winter³⁶. Crucially, however, the observed sand activity at Gale Crater does not appear to have a correlation with the observed background methane concentrations detected by Curiosity at approximately Ls 180 or methane spike at Ls 90. This indicates that an alternative source of methane is required to explain the seasonal background changes and isolated higher peaks in methane detected by the MSL Curiosity.

Production and destruction of methane gas via UV and cosmic irradiation of surface rocks. significant difference between Martian and terrestrial surface rocks is in their differing exposures to UV and cosmic radiation. Collectively the Earth's atmosphere and magnetic field absorb a substantial fraction of short-wave solar UV radiation, and deflect charged particles such as galactic cosmic rays and solar energetic particles³⁷. In contrast, Martian surface rocks are currently exposed to relatively high levels of UV-C irradiation and cosmic radiation. The shielding depth of the Earth's atmosphere from ionising radiation is 1000 gcm⁻²³³ compared to Mars' 16 gcm⁻². Indeed, it has been suggested that UV photolytic processes could be responsible for the formation of the detected background methane via the breakdown of meteoric/cometary derived organic matter in surface sediments³⁸ (see dashed line in Figs 1 and 2). It has been estimated from laboratory experiments that approximately 20% of meteoritic/cometary organic matter in Martian surface sediments could be converted to methane via UV irradiation, although the exact figure will depend on a variety of other factors, including the availability of water and mineral oxidants⁵. This conversion rate would input 64 tonnes of methane into the atmosphere per year, equivalent to an atmospheric column integrated concentration of 2.2 ppbv⁵. However, the penetration depth of UV in rocks is limited to a range of a few microns to less than a millimetre depending on composition^{39,40}, and hence unlikely to make a significant impact on atmospheric methane fluxes over existing estimates⁴. Below the UV penetration depth, cosmic ray irradiation (including solar energetic protons and galactic cosmic rays) will typically dominate the alteration of organic molecules in the upper few metres⁴⁰. While studies have examined the effects of cosmic ray irradiation on the alteration of amino acids³³, there have been no studies reporting the specific effect on methane gas concentrations in representative rocks. However, it has been suggested via analogous studies on the irradiation of organic molecules in the terrestrial crust that, at least over geological periods of time, gamma irradiation could result in the polymerization of methane gas to higher molecular weight and higher C:H ratio compounds, such as polyaromatic hydrocarbons (PAHs)³¹. If by analogy similar polymerization reactions are induced by cosmic ray irradiation of the upper metres of the Martian surface, then the survival of any initial methane gas trapped within fluid inclusions or fractures in rocks might be restricted to regions which have been relatively recently exhumed through e.g. meteorite excavation or scarp retreat¹². We recommend further experimental studies quantifying the effects of cosmic ray irradiation on methane production and destruction within relevant analogue rock types.

From the data put forward in this paper, we conclude that aeolian abrasion of basaltic or sedimentary rocks on the Martian surface is an unlikely mechanism to produce methane concentrations detected by *in situ* observations from the MSL Curiosity rover and remote ground-based sensing observations. Hence, we suggest that other sources of methane gas must be inferred to explain both the seasonal variations in background atmospheric methane and higher concentration plumes detected on Mars.

Data Availability

The datasets generated during and/or analysed during the current study are available from the corresponding author on reasonable request.

References

- 1. Webster, C. R. *et al.* Background levels of methane in Mars' atmosphere show strong seasonal variations. *Science* **360**, 1093–1096 (2018).
- 2. Webster, C. R. et al. Mars methane detection and variability at Gale crater. Science 347, 415-417 (2015).
- 3. Mumma, M. J. et al. Strong Release of Methane on Mars in Northern Summer 2003. Science 323, 1041–1045 (2009).
- Moores, J. E. & Schuerger, A. C. UV degradation of accreted organics on Mars: IDP longevity, surface reservoir of organics, and relevance to the detection of methane in the atmosphere. *Journal of Geophysical Research: Planets* 117, E8 (2012).
- Schuerger, A. C. et al. Methane from UV-irradiated carbonaceous chondrites under simulated Martian conditions. Journal of Geophysical Research: Planets 117, E8 (2012).

- 6. Formisano, V. et al. Detection of Methane in the Atmosphere of Mars. Science 306, 1758-1761 (2004).
- Sgavetti, M. et al. Spectral reflectance characteristics of the Hamar Laghdad hydrothermal sequence, Morocco: Implications for the methane origin on Mars. Icarus 245, 184–197 (2015).
 - 8. Hand, E. Mars methane rises and falls with the seasons. Science 359, 16-17 (2018).
 - 9. Stevens, A. H., Patel, M. R. & Lewis, S. R. Numerical modelling of the transport of trace gases including methane in the subsurface of Mars. *Icarus* 250, 587–594 (2015).
 - Tung, H. C., Bramall, N. E. & Price, P. B. Microbial origin of excess methane in glacial ice and implications for life on Mars. Proceedings of the National Academy of Sciences of the United States of America 102, 18292–18296 (2005).
 - 11. McMahon, S., Parnell, J. & Blamey, N. J. F. Sampling methane in basalt on Earth and Mars. *International Journal of Astrobiology* 12, 113–122 (2013).
 - 12. Farley, K. A. et al. In Situ Radiometric and Exposure Age Dating of the Martian. Surface. Science 343, 6169 (2014).
 - Bridges, N. T. et al. Trajectories and energy transfer of saltating particles onto rock surfaces: Application to abrasion and ventifact formation on Earth and Mars. Journal of Geophysical Research: Planets 110, E12 (2005).
 - Golombek, M. P. & Bridges, N. T. Erosion rates on Mars and implications for climate change: Constraints from the Pathfinder landing site. *Journal of Geophysical Research: Planets* 105, 1841–1853 (2000).
 - Chojnacki, M., Banks, M. & Urso, A. Wind-Driven Erosion and Exposure Potential at Mars 2020 Rover Candidate-Landing Sites. Journal of Geophysical Research: Planets 123, 468–488 (2018).
 - 16. Bridges, N. T. et al. Earth-like sand fluxes on Mars. Nature 485, 339 (2012).
 - Crawford, M. L. & Hollister, L. S. Metamorphic Fluids: The Evidence from Fluid Inclusions. *New York*, NY: Springer New York (1986).
 Murchie, S. L. *et al.* A synthesis of Martian aqueous mineralogy after 1 Mars year of observations from the Mars Reconnaissance Orbiter. *Journal of Geophysical Research: Planets* 114, E2 (2009).
 - 19. Blamey, N. J. F. et al. Evidence for methane in Martian meteorites. Nature. Communications 6, 7399 (2015).
 - 20. Welhan, J. A. Methane and hydrogen in mid-ocean-ridge basalt glasses: analysis by vacuum crushing. *Canadian Journal of Earth Sciences* 25, 38-48 (1988).
 - Whiticar, M. J. Carbon and hydrogen isotope systematics of bacterial formation and oxidation of methane. *Chemical Geology* 161, 291–314 (1999).
 - 22. Hess, S. L. *et al.* The annual cycle of pressure on Mars measured by Viking Landers 1 and 2. *Geophysical Research Letters* 7, 197–200 (1980).
 - 23. Oehler, D. Z. & Etiope, G. Methane Seepage on Mars: Where to Look and Why. Astrobiology 17, 1233-1264 (2017).
 - 24. Kiefer, W. S. et al. The effects of mantle composition on the peridotite solidus: Implications for the magmatic history of Mars. Geochimica et Cosmochimica Acta 162, 247-258 (2015).
 - 25. Milliken, R. E., Grotzinger, J. P. & Thomson, B. J. Paleoclimate of Mars as captured by the stratigraphic record in Gale Crater. *Geophysical Research Letters* 37 (2010).
 - 26. Tosca, N. J. et al. Magnetite authigenesis and the warming of early Mars. Nature Geoscience 11, 635-639 (2018).
 - Freissinet, C. et al. Organic molecules in the Sheepbed Mudstone, Gale Crater, Mars. Journal of Geophysical Research: Planets 120, 495–514 (2015).
 - 28. Eigenbrode, J. L. *et al.* Organic matter preserved in 3-billion-year-old mudstones at Gale crater, Mars. *Science* **360**, 1096–1101 (2018).
 - Steele, A., McCubbin, F. M. & Fries, M. D. The provenance, formation, and implications of reduced carbon phases in Martian meteorites. *Meteoritics & Planetary Science* 51, 2203–2225 (2016).
 - 30. Sutter, B. *et al.* Evolved gas analyses of sedimentary rocks and eolian sediment in Gale Crater, Mars: Results of the Curiosity rover's sample analysis at Mars instrument from Yellowknife Bay to the Namib Dune. *Journal of Geophysical Research: Planets* **122**, 2574–2609 (2017).
 - 31. Court, R. W. et al. The alteration of organic matter in response to ionising irradiation: Chemical trends and implications for extraterrestrial sample analysis. *Geochimica et Cosmochimica Acta* **70**, 1020–1039 (2006).
 - 32. Lewis, K. W. et al. A surface gravity traverse on Mars indicates low bedrock density at Gale crater. Science 363, 535-537 (2019).
 - Kminek, G. & Bada, J. The effect of ionizing radiation on the preservation of amino acids on Mars. Earth and Planetary Science Letters 245, 1–5 (2006).
 - 34. Stern, J. C. et al. Evidence for indigenous nitrogen in sedimentary and aeolian deposits from the Curiosity rover investigations at Gale crater, Mars. Proceedings of the National Academy of Sciences 201420932 (2015).
 - 35. Baker, M. M. *et al.* Coarse Sediment Transport in the Modern Martian Environment. *Journal of Geophysical Research: Planets* **123**, 1380–1394 (2018).
 - 36. Ayoub, F. et al. Threshold for sand mobility on Mars calibrated from seasonal variations of sand flux. Nature Communications 5, 5096 (2014).
 - Sinha, N. & Kral, T. A. Effect of UVC Radiation on Hydrated and Desiccated Cultures of Slightly Halophilic and Non-Halophilic Methanogenic Archaea: Implications for Life on Mars. *Microorganisms* 6, 43 (2018).
 - 38. Keppler, F. *et al.* Ultraviolet-radiation-induced methane emissions from meteorites and the Martian atmosphere. *Nature* **486**, 93 (2012).
 - 39. Cockell, C. S. & Raven, J. A. Zones of photosynthetic potential on Mars and the early Earth. Icarus 169, 300-310 (2004).
 - Dartnell, L. R. *et al.* Modelling the surface and subsurface Martian radiation environment: Implications for astrobiology. *Geophysical Research Letters* 34 (2007).

Acknowledgements

We thank the anonymous referees and Liz Rampe for their thorough reading of the paper, and for making comments that have helped to clarify and improve the text. The authors acknowledge financial support from UK Space Agency Aurora grant ST/R001421/1 (to J.T.). The authors also thank Cleveland Potash and ICL for their logistical support aid in sampling. M.C would like to thank support from NASA MDAP Grant NNH14ZDA001N.

Author Contributions

E.S., J.T., J.P., M.R.P., M.C., C.S.C. and I.M.B. co-authored the paper. J.T. conceived and designed the project. J.P., S.P., L.D., I.M.B., J.L.W., N.J.F.B., J.R. and F.W. performed the experiments/gas analyses.

Additional Information

Supplementary information accompanies this paper at https://doi.org/10.1038/s41598-019-44616-2.

Competing Interests: The authors declare no competing interests.

Publisher's note: Springer Nature remains neutral with regard to jurisdictional claims in published maps and institutional affiliations.

Open Access This article is licensed under a Creative Commons Attribution 4.0 International License, which permits use, sharing, adaptation, distribution and reproduction in any medium or format, as long as you give appropriate credit to the original author(s) and the source, provide a link to the Creative Commons license, and indicate if changes were made. The images or other third party material in this article are included in the article's Creative Commons license, unless indicated otherwise in a credit line to the material. If material is not included in the article's Creative Commons license and your intended use is not permitted by statutory regulation or exceeds the permitted use, you will need to obtain permission directly from the copyright holder. To view a copy of this license, visit http://creativecommons.org/licenses/by/4.0/.

© The Author(s) 2019