ICES Journal of Marine Science



ICES Journal of Marine Science (2020), 77(2), 692-700. doi:10.1093/icesjms/fsz233

Original Article

Gannets are not attracted to fishing vessels in Iceland—potential influence of a discard ban and food availability

Bethany L. Clark (1) 1*, Freydís Vigfúsdóttir², Mark J. Jessopp^{3,4}, Julian M. Burgos⁵, Thomas W. Bodey^{1,6}, and Stephen C. Votier (1) 1

Clark, B. L., Vigfúsdóttir, F., Jessopp, M. J., Burgos, J. M., Bodey, T. W., and Votier, S. C. Gannets are not attracted to fishing vessels in Iceland—potential influence of a discard ban and food availability. – ICES Journal of Marine Science, 77: 692–700.

Received 3 June 2019; revised 29 October 2019; accepted 12 November 2019; advance access publication 4 December 2019.

Fisheries produce large amounts of waste, providing food subsidies for scavengers. Discards influence seabird movement, demography and community structure, but little is known about seabird—fishery interactions where discarding is banned. Here, we investigate how northern gannets *Morus bassanus* respond to fishing vessels in Iceland, where discarding commercial species is illegal, but birds may still access bait, offal, or catch. We GPS-tracked 82 foraging trips for 36 breeding gannets from two colonies (Skrúður and Hellisey) and obtained time-matched vessel locations. We classified bird behaviour using Hidden Markov Models and then tested the effect of vessel distance on behavioural state-switching using multi-state Markov models. Fishing vessels were present during 94% of foraging trips. However, the likelihood of gannets switching from travelling to foraging was unaffected by vessel proximity, regardless of gear type or activity. When encountering vessels, gannets rarely foraged but instead were more likely to continue travelling. When controlling for population size, gannet foraging trips at both colonies were shorter than expected, suggesting favourable conditions. The lack of behavioural responses to vessels among Icelandic gannets is likely driven by the discard ban and availability of pelagic fishes. Our findings have implications for understanding bycatch risk and the consequences of discard reforms.

Keywords: behavioural response, biologging, foraging, GPS tracking, *Morus bassanus*, northern gannet, Predictable Anthropogenic Food Subsidies (PAFS), scavenging, seabird–fisheries interactions, Vessel Monitoring Systems (VMS)

Introduction

Fisheries provide food subsidies in the form of discards, attracting large numbers of scavengers (Oro *et al.*, 2013). Seabirds are one of the most conspicuous consumers of fisheries waste (Sherley *et al.*, 2019), with at least 52% of seabird species eating discards (Oro *et al.*, 2013). While reducing discards is key for a sustainable fishing industry, this may considerably impact the large numbers of scavenging individuals (Bicknell *et al.*, 2013). On the other

hand, many birds that feed at vessels are killed as bycatch (Lewison *et al.*, 2004) and reducing discarding may in turn reduce mortality. As a result, understanding the consequences of variation in discard availability is valuable for the study of marine ecology, as well as for ecosystem approaches to fisheries management (Zeller *et al.*, 2018).

Subsidies from fishing vessels affect seabird diet (Votier et al., 2004), movement patterns (Bodey et al., 2014), population

© International Council for the Exploration of the Sea 2019.

This is an Open Access article distributed under the terms of the Creative Commons Attribution License (http://creativecommons.org/licenses/by/4.0/), which permits unrestricted reuse, distribution, and reproduction in any medium, provided the original work is properly cited.

¹Environment and Sustainability Institute, University of Exeter, Penryn Campus, Penryn, Cornwall TR10 9FE, UK

²Faculty of Life and Environmental Sciences, School of Social Sciences, University of Iceland, Reykjavík, Iceland

³School of Biological, Earth & Environmental Sciences, University College Cork, Cork, Ireland

⁴MaREI Centre, Environmental Research Institute, University College Cork, Cork, Ireland

⁵Demersal Division, Marine and Freshwater Research Institute, Skúlagata 4, Reykjavík 121, Iceland

⁶School of Biological Sciences, University of Auckland, Auckland, New Zealand

^{*}Corresponding author: tel: +447920004909; e-mail: b.l.clark@exeter.ac.uk.

dynamics (Oro et al., 2004), species distributions (Arcos and Oro, 1996), and community composition (Church et al., 2018). Seabird-fishery interactions are therefore important, yet complex. For instance, they vary among species (Collet et al., 2017), populations (Petyt, 1995; Granadeiro et al., 2011), and individuals (Votier et al., 2010; Patrick et al., 2015), with fishing vessels being a key resource in some regions while of little importance in others. For example, Scopoli's shearwaters Calonectris diomedea in the western Mediterranean follow fishing boats for food (Soriano-Redondo et al., 2016), while most in the central Mediterranean do not (Cianchetti-Benedetti et al., 2018). Similarly, in waters around New Zealand, White-capped albatrosses Thalassarche steadi overlap strongly with vessels (Torres et al., 2011), while Campbell albatrosses Thalassarche impavida show limited attraction (Sztukowski et al., 2017). The reasons for such variation in attraction to fishing vessels are not fully understood but may relate to differences in discard availability, naturally occurring foods, or both (Votier et al., 2004).

Most research into fisheries interactions takes place in areas with high discarding rates, such as the United Kingdom (Votier et al., 2013), the Mediterranean (Soriano-Redondo et al., 2016), and the Benguela Current region (Tew Kai et al., 2013). As such, comparing responses to fishing vessels in regions with differing discard availability could provide valuable insights into scavenging behaviour and the potential impacts of changing discarding practice. For example, in Iceland, discarding is banned for all species of commercial value (Popsescu and Poulsen, 2012; Marchal et al., 2016), and other measures have been introduced to reduce discarding, including increased trawl net mesh size (Sturludottir, 2018), transferable quotas (Woods et al., 2015), a penalty-free allowance for landing undersized fish (Sturludottir, 2018), and real-time closures in response to undersized fish (Björnsson et al., 2015). Illegal discarding occurs despite these measures, but estimated rates are low at 0.9% for cod Gadus morhua and 2% for haddock Melanogrammus aeglefinus (Valtýsson, 2014), compared to 8-22% for haddock in the late 20th century (Sturludottir, 2018). While there are no other species-specific estimates of discard rates for Iceland, overall discard rates were estimated at 2.8% in 2010 (Valtýsson, 2014; Zeller et al., 2018). The fate of discards in Iceland is also unknown, aside from records of discard consumption by northern fulmar Fulmarus glacialis (Lilliendahl and Solmundsson, 1997; Sturludottir, 2018). Offal dumping, where waste from gutting marketable catch is disposed of, is permitted but has not been quantified (G. M. Sigurðsson, pers. comm.). Overall, discards are not widely available to birds in Icelandic waters, but there is little known about seabird-fishery interactions there.

Northern gannets *Morus bassanus* are a regular scavenger in some parts of their range (Votier *et al.*, 2010, 2013), but their interactions with fishing boats have not been studied in Icelandic waters. Gannets vary regionally in scavenging tendency, with strong responses to vessels in the Celtic sea (Bodey *et al.*, 2014; Patrick *et al.*, 2015), where discarding rates are high, but limited attraction in the North Sea (Camphuysen *et al.*, 1995b). There may also be seasonal differences in discard use in some regions, with more gannets observed feeding on discards in the North Sea in winter than in summer (Camphuysen *et al.*, 1995a). This spatial and temporal variation in scavenging behaviour is poorly explained and may be related to variation in the availability of discards and alternative foods.

As well as discards, fisheries present other foraging opportunities. Offal may available in Iceland, but gannets rarely feed on this,

instead preferring discarded whole fish, particularly gadoids (Camphuysen et al., 1995a). Gannets may also take bait or catch from longlines (García Barcelona et al., 2010), while fish corralled into nets provide a focal point for diving (Petyt, 1995). These behaviours bring gannets in contact with fishing gear, with the potential for injury and death, particularly for those attending longliners (Oliveira et al., 2015). At trawlers, collision with warp cables and entanglement are risks (Watkins et al., 2008). Bycatch data for gannets in Iceland is limited to gillnets (Anderson et al., 2011), with few caught, but elsewhere in their range where discarding is common (Portugal, Canada, and the United States), gannets experience high bycatch from gillnets, longlines, trawls, and seines (Žydelis et al., 2013; Oliveira et al., 2015). As seabird mortality risk at vessels is increased by discarding or dumping offal while gear is still in the water (Pierre et al., 2010; Maree et al., 2014), understanding the role of discarding in attracting gannets to vessels could help to explain the regional variation in gannet bycatch rates.

To investigate whether gannets are attracted to forage at fishing vessels in a region where discarding is banned, we GPS-tracked chick-rearing adults at two Icelandic colonies. Here, we used Hidden Markov Models to classify gannet behaviour and then investigated the influence of vessel proximity on changes between these behavioural states using multi-state Markov models. We also examined responses to different gear types with differing levels of potential foraging opportunities during hauling or due to variation in potential spillage of fish or illegal discarding. We also calculated foraging trip duration, range, and distance travelled as measures of foraging effort and compared this against estimates from other gannet colonies to indicate natural food availability.

Methods

Study sites and sampling

GPS tracking took place in July 2016 and 2017 at two colonies in Iceland: Skrúður (64.900°N, 13.632°W) and Hellisey (63.361°N, 20.366°W). Skrúður had 6051 apparently occupied nests (AONs) in 2013. Hellisey had 3374 AONs in 2014 but is part of the Vestmannaeyjar archipelago, which had 15 044 AONs in 2013/ 2014 (Garðarsson, 2019). We captured chick-rearing gannets at the nest using a pole and noose and attached Mobile Action Technology "i-gotU" GPS loggers to the central tail feathers with Tesa® tape. We deployed 48 loggers and retrieved 38 after 1–3 d. Two loggers failed, yielding 36 datasets with GPS locations every minute (Skrúður 2016-2017 and Hellisey 2017) or 2 min (Hellisey 2016). GPS loggers weighed 20 g (i-gotU 120) or 35 g (i-gotU 600), which were 0.7% or 1.2% of the lightest bird. In 2016, ten birds were equipped with i-gotU 120 GPS loggers, accelerometers (Gulf Coast Data Concepts X16-mini) and altimeters (MSR-145W), totalling 54 g (1.9% of the lightest bird). The acceleration and altitude data are not used in this study. Previous studies found no effects of similar loggers on foraging trip duration or body mass for chick-rearing gannets (Hamer et al., 2000). We collected diet samples for tracked adults that spontaneously regurgitated food, and chick diet was surveyed concurrently during annual ringing. Protocols were completed with the permission of the Icelandic Institute of Natural History with ethical approval from the University of Exeter (2016/1519).

Gannet foraging trips

We extracted foraging trips from bird-borne GPS loggers when birds exceed 2 km from the colony using the "raster"

(Hijmans, 2018) R package. We removed trips of one GPS fix, partial trips (no return within 2 km of the nest), and trips of less than 5 km from the colony to account for rafting (Bodey et al., 2014). We calculated the foraging trip duration, the foraging range as the maximum distance reached from the colony, and the total distance as the summed distance between each successive GPS location. We then compared trip duration, as a proxy for food availability, in relation to the square root of colony size with the data for other colonies published in Lewis et al. (2001).

Co-occurrence of gannets and fishing vessels

To assess co-occurrence with tracked gannets, we used timematched fishing vessel locations and vessel speeds at approximately 10-min frequency. We obtained vessel locations from the Icelandic Directorate of Fisheries recorded by either satellitebased Vessel Monitoring Systems (VMS) or radio-based Automatic Identification Systems (AIS) for fishing vessels of all sizes (Geirsson, 2011). This covered the two study periods (29 June 2016 to 12 July 2016 and 29 June 2017 to 12 July 2017) across the gannet foraging areas for Skrúður (64°N to 66°N, 15.5°W to 11.5°W) and Hellisey (62.5°N to 64°N, 23.1°W to 19°W). We excluded records for which a vessel ID could not be obtained (~7% of records), with 245 731 vessel locations remaining for analysis. Gear type was obtained for 77% of vessels by cross-referencing with the Icelandic Directorate of Fisheries Logbook database (Geirsson, 2011). For 4% of records, the gear type was known for 1 d, but unknown for the previous or next day and the vessel remained within the study area for a 30-min window around midnight, so we relabelled these records with the previous or next gear type. We classified vessel activity as "steaming", "drifting", and "fishing" using gear-specific speed thresholds (Supplementary Table S1; Gerritsen and Lordan, 2011; Bodey et al., 2014).

For each trip, we recorded the presence of vessels and vessels travelling at fishing speed within the foraging range during the trip duration. We classified bird behaviour into "travelling", "resting", and "foraging" states based on step length and turning angle with a three-state Hidden Markov Model implemented using the "moveHMM" R package (Michelot *et al.*, 2016), using linear interpolation to regularize the GPS data to sampling frequency (1 or 2 min). Distributions of step length and turning angle for each state, and model checks were typical for the method (Supplementary Figures S1–S3), which has been tested for northern gannet foraging behaviour using dive loggers to

ground-truth foraging behaviour (Bennison *et al.*, 2018). Hidden Markov Models proved more successful than *k*-means clustering, first passage time, speed/tortuosity thresholds, kernel density, effective maximization binary clustering, and machine learning (Bennison *et al.*, 2018). We recorded the instances of each behaviour occurring within 1, 2, and 11 km of the nearest vessel; 1 and 2 km indicate potential scavenging, and gannets respond to vessels at 11 km away (Bodey *et al.*, 2014). These distance categories are not mutually exclusive, such that if a vessel is within 1 km, it is also within 2 km.

Behavioural response to fishing vessels

To quantify behavioural responses to nearby vessels, we investigated the effect of vessel distance on the probability of switching from travelling to foraging behaviour (see Figure 1 for the modelling process). We choose to model the probability of switching to foraging rather than the probability of foraging because this is more likely to represent a direct response to the vessel. On the other hand, if a bird is already foraging while a vessel approaches (perhaps even using the foraging gannets as a cue for locating fish), the foraging behaviour may be unrelated to the proximity of the vessel.

We used the behavioural classifications from the Hidden Markov Models detailed above to identify instances where gannets switched between the behavioural states of travel, foraging and rest. We then modelled state-switching probability using multi-state Markov models implemented in the "msm" R package (Jackson, 2011; Bodey et al., 2014). We did not use more recently developed packages, as these interpolate covariates where data are unavailable, which is inappropriate for distance to the nearest vessel. We extracted the location of each vessel before and after each regularized bird location and linearly interpolated vessel tracks to the time of the bird record. We calculated distances to the nearest: (i) vessel, (ii) trawler (Danish seine, pelagic trawl, otter trawl, and Nephrops trawl) that may provide scavenging opportunities during net hauling, (iii) demersal trawler (Nephrops and otter trawls) that have high historical discard rates indicating a higher probability of illegal discarding, and (iv) vessel travelling at fishing speed, as intermediate speeds may reflect hauling or sorting and so relate to higher potential food availability for scavenging seabirds. We modelled state (travel, forage, or rest) in relation to time, with the distance to the nearest vessel, trawler, demersal trawler, and vessel travelling at fishing speed fitted as a binary covariate for each 1 km interval up to 25 km (Bodey et al., 2014).

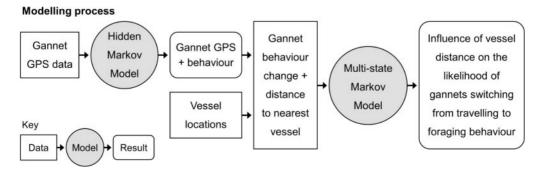


Figure 1. An outline of the two-stage modelling process for investigating the influence of fishing vessel proximity on northern gannet *M. bassanus* foraging behaviour.

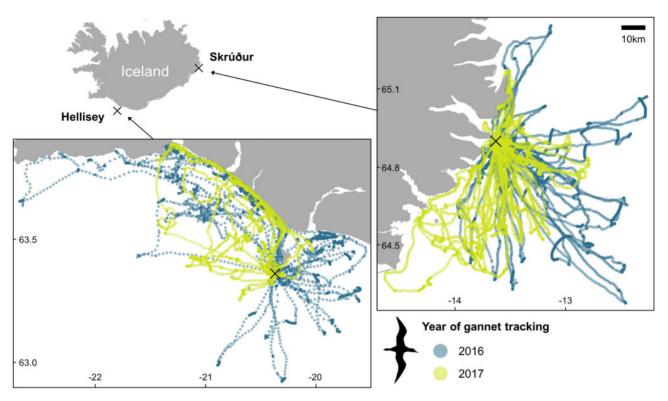


Figure 2. Foraging trips for chick-rearing northern gannets M. bassanus, from Hellisey and Skrúður, Iceland, coloured by sampling year. Map adapted from tiles by Stamen Design, under Creative Commons (CC BY 3.0) using data by OpenStreetMap, under the Open Database Licence.

Results

Gannet foraging trips

We recorded 82 complete foraging trips for 36 individuals (Figure 2)—30 trips for nine birds from Hellisey and 52 trips for 27 birds from Skrúður. For Hellisey and Skrúður, respectively, the mean \pm standard deviation trip durations were 10.23 ± 7.41 and 4.81 ± 4.53 h, foraging ranges were 42.95 ± 27.04 and 29.19 ± 24.16 km from the colony and total distances travelled were 150.16 ± 127.93 and 93.55 ± 85.52 km. The mean foraging trip durations for each colony were lower than expected for the colony size, particularly for Skrúður (Figure 3).

Co-occurrence of gannets and fishing vessels

Fishing vessels were present in the spatial and temporal range of 94% of gannet foraging trips $(n\!=\!77)$ and were travelling at fishing speeds for 76% of the trips $(n\!=\!62)$. The nearest vessel to each gannet location used mainly handlines or longlines but 24% of the nearest vessels were trawlers (Table 1). Hidden Markov Models assigned behaviours to all 33 323 regularized bird locations, with 27% labelled as foraging. Gannets rarely foraged close to vessels, with only 1.9% of foraging locations occurring within 1 km of a vessel, despite 38% occurring within 11 km (Table 2). Visual inspection of the tracks coded by behaviour and by time confirmed that gannets generally continued travelling when encountering a vessel (Figure 4).

Behavioural response to fishing vessels

We recorded 691 transitions from travelling to foraging states. Multi-state Markov models show no significant effect of the

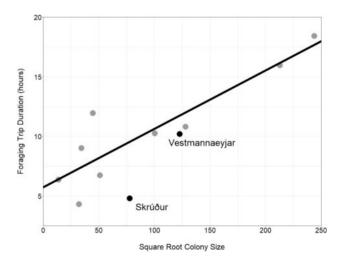


Figure 3. Mean foraging trip durations for northern gannet *M. bassanus* colonies in relation to the square root of colony size. Grey circles indicate trip durations from Lewis *et al.* (2001), and the black line shows a linear relationship for just these nine colonies observed in 2000. Black circles indicate the colonies in this study.

distance to the nearest vessel, demersal trawler, or vessel travelling at fishing speed on gannets switching from travelling to foraging. Gannets were slightly more likely to switch to foraging within 4 km of the nearest trawler, but we did not detect an effect for any other distance (Figure 5; Supplementary Table S2).

Table 1. Number of vessel records within the study area encompassing the foraging ranges for each colony (Skrúður: 64–66°N, 15.5–11.5°W and Hellisey: 62.5–64°N, 23.1–19°W) and time window during which gannets were tracked (29 June 2016 to 12 July 2016 and 29 June 2017 to 12 July 2017) with each gear type or category, and the number of regularized northern gannet *M. bassanus* locations where the nearest vessel at the time has that gear type or category.

	Gear types	Vessel records in study window		Gannet locations	
Category		Number of vessel records	Percentage	Nearest vessel gear type frequency	Percentage
Total	All gears	245 731	100	33 323	100
Single gear	Longline	39 007	15.9	9 514	28.6
	Gillnet	1 319	0.5	0	0
	Handline	119 411	48.6	9 744	29.2
	Danish Seine	6 618	2.7	2 475	7.4
	Otter trawl	13 375	5.4	2 179	6.5
	Pelagic trawl	12 238	5.0	2 562	7.7
	Nephrops trawl	6 975	2.8	902	2.7
	Unknown	46 788	19.0	5 947	17.8
Trawler	Danish seine, pelagic/ otter/ Nephrops trawl	39 206	16.0	8 118	24.4
Demersal trawlers	Otter trawl, Nephrops trawl	20 350	8.3	3 081	9.2
Fishing speed	All gear types	113 308	46.1	12 333	37.0

Table 2. Number of northern gannet *M. bassanus* locations for each behaviour occurring within specified distances of the nearest fishing vessel.

		Distance to vessel, n (%)			
Behaviour	Total	<11 km	<2 km	<1 km	
All	33 323	12 797 (38)	1 150 (3.5)	472 (1.4)	
Foraging	9 029	3 444 (38)	337 (3.7)	175 (1.9)	
Resting	15 635	5 426 (35)	547 (6.3)	227 (2.6)	
Travelling	8 659	3 927 (45)	266 (1.7)	70 (0.4)	

Diet

We examined regurgitates from three tracked adults, all of which contained mackerel *Scomber scombrus*. Concurrent sampling of 159 chick regurgitates from Hellisey and Skrúður for 2016 and 2017 revealed 49.4% herring *Clupea harengus*, 44.4% mackerel, 2.5% Capelin *Mallotus villosus*, or similar, 1.2% gadoid and 2.5% unidentified fish (Supplementary Table S3).

Discussion

We investigated interactions between foraging gannets and fisheries in Icelandic waters, where discarding is banned. Fishing vessels were abundant within the gannets' foraging range, but there was little evidence of attraction to vessels—the distance to the nearest vessel did not influence the probability of gannets switching from travelling to foraging, regardless of gear type and fishing activity. Gannet diet samples were dominated by naturally occurring pelagic fishes, and short trip durations implied this prey was plentiful. The potential reasons for gannets ignoring fishing vessels in Iceland, and the wider implications of this behaviour, are discussed below.

Variation in behavioural response to fishing vessels

Icelandic gannets largely ignore vessels even though fish are available during net hauling (Petyt, 1995). Our findings contrast with the strong behavioural response of gannets to fishing activity in

the Celtic Sea where discarding is common (Votier et al., 2013, 2010; Bodey et al., 2014; Patrick et al., 2015). Bodey et al. (2014) found that gannets were more likely to switch from travelling to foraging when closer to a vessel and the response was stronger for vessels travelling at fishing or catch sorting speed. This comparison contributes to a growing literature showing that attraction to vessels varies not only among species (Collet et al., 2017) but also within species in different regions (Soriano-Redondo et al., 2016; Cianchetti-Benedetti et al., 2018). Such differences likely relate to variation in discard rates. For instance, long-term variation in discard consumption by great skuas Stercorarius skua is closely correlated with changes in discard rates (Votier et al., 2004; Church et al., 2018). Moreover, seabird bycatch rates can be higher during discarding and offal dumping (Watkins et al., 2008; Pierre et al., 2010; Maree et al., 2014). This evidence suggests that discarding is important in determining the extent to which seabirds are attracted to fishing vessels (Wahl and Heinemann,

Food availability may also contribute to regional variation in seabird-fisheries interactions. Scavenging is less likely when natural food is plentiful (Hamer et al., 1991; Skov and Durinck, 2001; Tew Kai et al., 2013; Church et al., 2018), partly because scavenged foods can have lower nutritional quality compared to natural prey (Grémillet et al., 2008). Conditions in Iceland seem to be favourable for gannets—there is likely to be ample natural prey, as evidenced by shorter foraging trips than expected given the respective sizes of the two colonies studied here (Figure 3). Recent influxes of pelagic fish linked to climate warming (Vigfúsdóttir et al., 2009; Astthorsson et al., 2012), and a relatively small gannet population compared to the Celtic Sea may have resulted in little competition for resources (Murray et al., 2015; Garðarsson, 2019). We found that most gannet diet samples were pelagic fishes (94% herring or mackerel, consistent with surveys of gannet chick diet in 2006, 2007, 2011, and 2013; Vigfúsdóttir et al., 2009; Vigfúsdóttir, unpublished data). These species are not only the subject of commercial fisheries but also available as natural caught prey. Therefore, while the evidence is only circumstantial, Icelandic gannets may be ignoring fishing vessels because pelagic prey is plentiful.

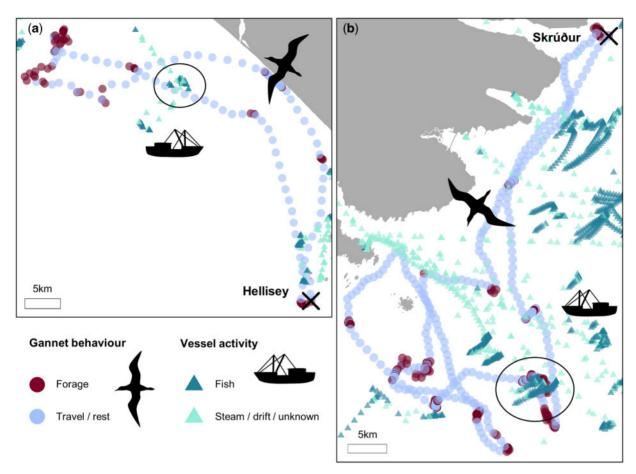


Figure 4. Examples of one foraging trip for a northern gannet *M. bassanus* from (a) Hellisey and (b) Skrúður with regularized GPS locations coloured by behaviours (circles) and fishing vessel locations from the duration of the foraging trip coloured by activity (triangles). Black ovals indicate that the gannet is near to vessels in space and time. In (a), the bird travels past a vessel travelling at fishing speed without switching behavioural state. In (b), the bird forages within 1 km of a vessel, which occurred rarely (<2% of gannet foraging locations). Map adapted from tiles by Stamen Design, under Creative Commons (CC BY 3.0) using data by OpenStreetMap, under the Open Database Licence.

Implications for impacts of discard bans

Discard bans are being introduced in the European Union, Norway, Chile, and New Zealand to improve the sustainability of the fishing industry (Marchal et al., 2016). Our results suggest that in areas with low discard rates and apparently sufficient natural prey, seabird scavenging is likely to be limited, and so populations may be little affected. However, we can be less certain of the response of seabirds to discard bans in waters with historically high discard rates, where they may have become dependent on subsidies (Oro et al., 2008; Bicknell et al., 2013; Sherley et al., 2019). Gannets show repeatable responses to fisheries (Votier et al., 2010; Patrick et al., 2015; Bodev et al., 2018), and such individual behaviours are likely to be learned (Votier et al., 2017). Gannets and other seabirds also use social information and follow conspecifics to prey patches (Weimerskirch et al., 2010; Thiebault et al., 2014; Jones et al., 2018), with large aggregations often forming at fishing vessels (Wahl and Heinemann, 1979; Camphuysen et al., 1995a). This combination of individual learning and social information is likely to enhance regional variation in attraction to vessels by encouraging individuals to become specialist scavengers. Our findings also highlight the importance of maintaining healthy stocks of alternative foods for scavenging species, which

may be able to switch back to a more natural diet in the face of discard bans (Bicknell et al., 2013).

Implications for bycatch

Fishing gear kills very large numbers of seabirds (Lewison *et al.*, 2004; Anderson *et al.*, 2011), yet factors influencing bycatch rates are not fully understood. However, variation in discarding is likely to be important. Boat-based studies reveal increased bycatch during discarding or offal dumping (Watkins *et al.*, 2008; Maree *et al.*, 2014) and bycatch reductions when discarding is delayed until gear is out of the water (Pierre *et al.*, 2010). Gannets are consistently bycaught by fisheries in the north Atlantic (García Barcelona *et al.*, 2010; Žydelis *et al.*, 2013; Oliveira *et al.*, 2015), although they are rarely recorded as bycatch in Icelandic waters (Anderson *et al.*, 2011). An assessment of seabird bycatch in relation to spatial and temporal variation in rates of discarding would provide much-needed information on the risks of fisheries management to seabirds.

Methods for assessing seabird-fishery interactions

Simultaneously tracking seabirds and fishing vessels have provided important insights into seabird-fisheries interactions

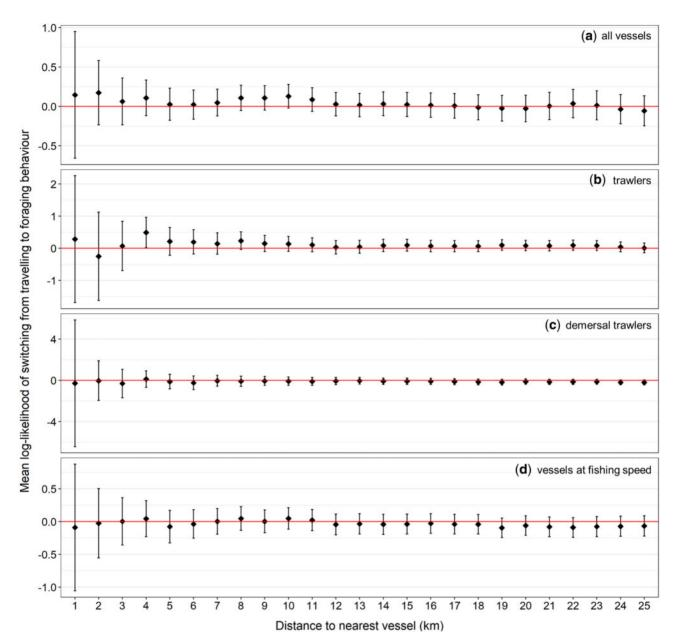


Figure 5. Mean log-likelihood of northern gannets *M. bassanus* switching from travelling to foraging behaviour (±95% *Cls*) in relation to different distances to the nearest: (a) vessel, (b) trawler (otter/Nephrops/pelagic/Danish seine), (c) demersal trawler (otter/Nephrops), and (d) vessel travelling at fishing speed. *Cls* crossing 0 (red line) indicate that the covariate does not have a significant effect.

(Votier et al., 2010; Granadeiro et al., 2011; Soriano-Redondo et al., 2016; Collet et al., 2017; Sztukowski et al., 2017; Cianchetti-Benedetti et al., 2018). This approach has some advantages over boat-based observations (Watkins et al., 2008) that cannot determine the origin and status of seabirds that follow vessels or the repeatability of their behaviours, and dietary analysis (Votier et al., 2004) that cannot always distinguish between scavenged and natural prey, and does not provide information about the availability of vessels. Crucially, neither method can provide information on birds that ignore all available fishing vessels. However, tracking may fail to establish whether interactions represent scavenging, or fishers and birds targeting the same prey. To achieve this requires more detailed information such as from bird-borne cameras (Votier et al., 2013) or very high-resolution

tracking. Moreover, VMS and AIS used to track vessel movements may be limited to large vessels. This was not a concern in Iceland because locations were available for all vessel sizes. Studying seabird–fishery interactions is best understood using a range of different approaches.

Conclusion

To conclude, we show that, despite foraging in waters with abundant fishing activity, Icelandic gannets did not respond to nearby vessels. This is likely explained by the low levels of discarding from these vessels and high availability of natural foods. We, therefore, believe it is important to consider regional variation in behaviour, particularly when predicting bycatch mortality and the impacts of large-scale changes in fisheries practice or policy.

Supplementary data

Supplementary material is available at the *ICESJMS* online version of the manuscript.

Acknowledgements

BLC was supported by a NERC GW4+ Doctoral Training Partnership studentship from the Natural Environment Research Council [NE/L002434/1]. We thank Ólafur Torfason, Niall Tierney, and Rachel Stroud for fieldwork assistance in Skrúður, and Mamma-Rósa for food and housing in Vestmannaeyjar. We thank the Hellisey hunting club for the use of cabin and assistance with boat trips to Hellisey. We thank Filipa Samarra, Miguel Neves, Gary Haskins, and team members in the Icelandic Orca Project for boat trips to Hellisey. We thank Lucy Hawkes, David Pascall, Alice Williams, Richard Phillips, Brendan Godley and all reviewers for constructive comments on the manuscript. The GPS tracking data are available through the BirdLife International Seabird Tracking Database (http://www.seabirdtracking.org).

Author contributions

BLC, SCV, and FV designed the study. BLC and FV collected the bird tracking and diet data. JMB accessed and processed the vessel data. BLC, MJJ, and TWB planned and performed the analysis. BLC and SCV drafted the manuscript. All authors commented on the manuscript.

References

- Anderson, O. R., Small, C. J., Croxall, J. P., Dunn, E. K., Sullivan, B. J., Yates, O., and Black, A. 2011. Global seabird bycatch in longline fisheries. Endangered Species Research, 14: 91–106.
- Arcos, J. M., and Oro, D. 1996. Changes in foraging range of Audouin's gulls *Larus audouinii* in relation to a trawler moratorium in the Western Mediterranean. Colonial Waterbirds, 19: 128–131.
- Astthorsson, O. S., Valdimarsson, H., Gudmundsdottir, A., and Óskarsson, G. J. 2012. Climate-related variations in the occurrence and distribution of mackerel (*Scomber scombrus*) in Icelandic waters. ICES Journal of Marine Science, 69: 1289–1297.
- Barcelona, S. G., Ortiz de Urbina, J. M., de la Serna, J. M., Alot, E., and Macías, D. 2010. Seabird bycatch in Spanish Mediterranean large pelagic longline fisheries, 2000-2008. Aquatic Living Resources, 23: 363–371.
- Bennison, A., Bearhop, S., Bodey, T. W., Votier, S. C., Grecian, W. J., Wakefield, E. D., Hamer, K. C., *et al.* 2018. Search and foraging behaviors from movement data: a comparison of methods. Ecology and Evolution, 8: 13–24.
- Bicknell, A. W. J., Oro, D., Camphuysen, K. C. J., and Votier, S. C. 2013. Potential consequences of discard reform for seabird communities. Journal of Applied Ecology, 50: 649–658.
- Björnsson, B., Sólmundsson, J., and Pálsson, Ó. K. 2015. Can permanent closures of nearshore areas reduce the proportions of undersized fish in the Icelandic longline fishery? ICES Journal of Marine Science, 72: 841–850.
- Bodey, T., Cleasby, I., Votier, S., Hamer, K., Newton, J., Patrick, S., Wakefield, E., *et al.* 2018. Frequency and consequences of individual dietary specialisation in a wide-ranging marine predator, the Northern Gannet. Marine Ecology Progress Series, 604: 251–262.
- Bodey, T. W., Jessopp, M. J., Votier, S. C., Gerritsen, H. D., Cleasby, I. R., Hamer, K. C., Patrick, S. C., et al. 2014. Seabird movement reveals the ecological footprint of fishing vessels. Current Biology, 24: R514–R515.
- Camphuysen, C. J., Calvo, B., Durinck, Ensor, K., Follestad, A., Furness, R., Garthe, S., Leaper, G., et al. 1995a. Consumption of Discards by Seabirds in the North Sea. NIOZ-Rapport 1995-5.

- Final Report. EC DG XIV research contract BIOECO/93/10 Netherlands Institute for Sea Research, Texel.
- Camphuysen, C. J., Heessen, H. J. L., and Winter, C. J. N. 1995b. Distant feeding and associations with cetaceans of Gannets *Morus bassanus* from the Bass Rock in May 1994. Seabird, 17: 36–43.
- Church, G. E., Furness, R. W., Tyler, G., Gilbert, L., and Votier, S. C. 2018. Change in the North Sea ecosystem from the 1970s to the 2010s: great skua diets reflect changing forage fish, seabirds, and fisheries. ICES Journal of Marine Science, 76: 935–937.
- Cianchetti-Benedetti, M., Dell'Omo, G., Russo, T., Catoni, C., and Quillfeldt, P. 2018. Interactions between commercial fishing vessels and a pelagic seabird in the southern Mediterranean Sea. BMC Ecology, 18: 54.
- Collet, J., Patrick, S. C., and Weimerskirch, H. 2017. A comparative analysis of the behavioral response to fishing boats in two albatross species. Behavioral Ecology, 28: 1337–1347.
- Garðarsson, A. 2019. Íslenskar súlubyggðir 2013-2014: Icelandic colonies of the Northern Gannet in 2013-2014 (Icelandic with English Summary). Bliki, 33: 69–71.
- Geirsson, G. 2011. Case study of the Icelandic Integrated System for Monitoring, Control and Surveillance. FAO Fisheries and Aquaculture Circular. No. 1053. Rome, FAO.
- Gerritsen, H., and Lordan, C. 2011. Integrating vessel monitoring systems (VMS) data with daily catch data from logbooks to explore the spatial distribution of catch and effort at high resolution. ICES Journal of Marine Science, 68: 245–252.
- Granadeiro, J. P., Phillips, R. A., Brickle, P., and Catry, P. 2011. Albatrosses following fishing vessels: how badly hooked are they on an easy meal? PLoS One, 6: e17467.
- Grémillet, D., Pichegru, L., Kuntz, G., Woakes, A. G., Wilkinson, S., Crawford, R. J. M., and Ryan, P. G. 2008. A junk-food hypothesis for gannets feeding on fishery waste. Proceedings of the Royal Society B: Biological Sciences, 275: 1149–1156.
- Hamer, K. C., Furness, R. W., and Caldow, R. W. G. 1991. The effects of changes in food availability on the breeding ecology of great skuas *Catharacta skua* in Shetland. Journal of Zoology, 223: 175–188.
- Hamer, K. C., Phillips, R. A., Wanless, S., Harris, M. P., and Wood, A. G. 2000. Foraging ranges, diets and feeding locations of gannets *Morus bassanus* in the North Sea: evidence from satellite telemetry. Marine Ecology Progress Series, 200: 257–264.
- Hijmans, R. J. 2018. raster: Geographic Data Analysis and Modeling. R package version 2.8-4. https://CRAN.R-project.org/package=raster (last accessed 25 November 2019).
- Jackson, C. H. 2011. Multi-state models for panel data: the msm Package for R. Journal of Statistical Software, 38: 1–29.
- Jones, T. B., Patrick, S. C., Arnould, J. P., Rodríguez-Malagón, M. A., Wells, M. R., and Green, J. A. 2018. Evidence of sociality in the timing and location of foraging in a colonial seabird. Biology Letters, 14: 20180214.
- Lewis, S., Sherratt, T. N., Hamer, K. C., and Wanless, S. 2001. Evidence of intra-specific competition for food in a pelagic seabird. Nature, 412: 816–819.
- Lewison, R. L., Crowder, L. B., Read, A. J., and Freeman, S. A. 2004. Understanding impacts of fisheries bycatch on marine megafauna. Trends in Ecology and Evolution, 19: 598–604.
- Lilliendahl, K., and Solmundsson, J. 1997. An estimate of summer food consumption of six seabird species in Iceland. ICES Journal of Marine Science, 54: 624–630.
- Marchal, P., Andersen, J. L., Aranda, M., Fitzpatrick, M., Goti, L., Guyader, O., Haraldsson, G., *et al.* 2016. A comparative review of fisheries management experiences in the European Union and in other countries worldwide: Iceland, Australia, and New Zealand. Fish and Fisheries, 17: 803–824.
- Maree, B. A., Wanless, R. M., Fairweather, T. P., Sullivan, B. J., and Yates, O. 2014. Significant reductions in mortality of threatened

- seabirds in a South African trawl fishery. Animal Conservation, 17: 520-529.
- Michelot, T., Langrock, R., and Patterson, T. A. 2016. moveHMM: an R package for the statistical modelling of animal movement data using hidden Markov models. Methods in Ecology and Evolution, 7: 1308–1315.
- Murray, S., Harris, M. P., and Wanless, S. 2015. The status of the Gannet in Scotland in 2013-14. Scottish Birds, 35: 3–18.
- Oliveira, N., Henriques, A., Miodonski, J., Pereira, J., Marujo, D., Almeida, A., Barros, N., *et al.* 2015. Seabird bycatch in Portuguese mainland coastal fisheries: an assessment through on-board observations and fishermen interviews. Global Ecology and Conservation, 3: 51–61.
- Oro, D., Bosch, M., and Ruiz, X. 2008. Effects of a trawling moratorium on the breeding success of the Yellow-legged Gull *Larus cachinnans*. Ibis, 137: 547–549.
- Oro, D., Cam, E., Pradel, R., and Martínez-Abraín, A. 2004. Influence of food availability on demography and local population dynamics in a long-lived seabird. Proceedings of the Royal Society B: Biological Sciences, 271: 387–396.
- Oro, D., Genovart, M., Tavecchia, G., Fowler, M. S., and Martínez-Abraín, A. 2013. Ecological and evolutionary implications of food subsidies from humans. Ecology Letters, 16: 1501–1514.
- Patrick, S. C., Bearhop, S., Bodey, T. W., Grecian, W. J., Hamer, K. C., Lee, J., and Votier, S. C. 2015. Individual seabirds show consistent foraging strategies in response to predictable fisheries discards. Journal of Avian Biology, 46: 431–440.
- Petyt, C. 1995. Behaviour of seabirds around fishing trawlers in New Zealand subantarctic waters. Notornis, 42: 99–115.
- Pierre, J. P., Abraham, E. R., Middleton, D. A., Cleal, J., Bird, R., Walker, N. A., and Waugh, S. M. 2010. Reducing interactions between seabirds and trawl fisheries: responses to foraging patches provided by fish waste batches. Biological Conservation, 143: 2779–2788.
- Popsescu, I., and Poulsen, K. 2012. Icelandic Fisheries: A Review. Directorate-General for Internal Policies of the Union (European Parliament). Policy Department B: Structural and Cohesion Policies, Brussels, Belgium.
- Sherley, R. B., Ladd-Jones, H., Garthe, S., Stevenson, O., and Votier, S. C. 2019. Scavenger communities and fisheries waste: North Sea discards support 3 million seabirds, 2 million fewer than in 1990. Fish and Fisheries, doi: 10.1111/faf.12422.
- Skov, H., and Durinck, J. 2001. Seabird attraction to fishing vessels is a local process. Marine Ecology Progress Series, 214: 289–298.
- Soriano-Redondo, A., Cortés, V., Reyes-González, J. M., Guallar, S., Bécares, J., Rodríguez, B., Arcos, J. M., *et al.* 2016. Relative abundance and distribution of fisheries influence risk of seabird bycatch. Scientific Reports, 6: 37373.
- Sturludottir, E. 2018. Exploring the effects of discarding using the Atlantis ecosystem model for Icelandic waters. Scientia Marina, 82S1: 51–62.
- Sztukowski, L. A., van Toor, M. L., Weimerskirch, H., Thompson, D. R., Torres, L. G., Sagar, P. M., Cotton, P. A., *et al.* 2017. Tracking reveals limited interactions between Campbell Albatross and fisheries during the breeding season. Journal of Ornithology, 158: 725–735.

- Tew Kai, E., Benhamou, S., van der Lingen, C. D., Coetzee, J. C., Pichegru, L., Ryan, P. G., and Grémillet, D. 2013. Are Cape gannets dependent upon fishery waste? A multi-scale analysis using seabird GPS-tracking, hydro-acoustic surveys of pelagic fish and vessel monitoring systems. Journal of Applied Ecology, 50: 659–670.
- Thiebault, A., Mullers, R., Pistorius, P., Meza-Torres, M. A., Dubroca, L., Green, D., and Tremblay, Y. 2014. From colony to first patch: processes of prey searching and social information in Cape Gannets. The Auk, 131: 595–609.
- Torres, L. G., Thompson, D. R., Bearhop, S., Votier, S., Taylor, G. A., Sagar, P. M., and Robertson, B. C. 2011. White-capped albatrosses alter fine-scale foraging behavior patterns when associated with fishing vessels. Marine Ecology Progress Series, 428: 289–301.
- Valtýsson, H. Þ. 2014. Reconstructing Icelandic catches from 1950 to 2010. *In* Fisheries Catch Reconstructions: Islands, Part IV. Fisheries Centre Research Reports, pp. 73–88. Ed. by K. Zylich, D. Zeller, M. Ang, and D. Pauly. Fisheries Centre, University of British Columbia, Vancouver, Canada.
- Vigfúsdóttir, F., Lilliendahl, K., and Garðarsson, A. 2009. Fæða súlu við Ísland: diets of Northern Gannet in Iceland (Icelandic with English summary). Bliki, 30: 55–60.
- Votier, S. C., Bearhop, S., Witt, M. J., Inger, R., Thompson, D., and Newton, J. 2010. Individual responses of seabirds to commercial fisheries revealed using GPS tracking, stable isotopes and vessel monitoring systems. Journal of Applied Ecology, 47: 487–497.
- Votier, S. C., Bicknell, A., Cox, S. L., Scales, K. L., and Patrick, S. C. 2013. A bird's eye view of discard reforms: bird-borne cameras reveal seabird/fishery interactions. PLoS One, 8: e57376.
- Votier, S. C., Fayet, A. L., Bearhop, S., Bodey, T. W., Clark, B. L., Grecian, J., Guilford, T., et al. 2017. Effects of age and reproductive status on individual foraging site fidelity in a long-lived marine predator. Proceedings of the Royal Society B: Biological Sciences, 284: 20171068.
- Votier, S. C., Furness, R. W., Bearhop, S., Crane, J. E., Caldow, R. W. G., Catry, P., Ensor, K., et al. 2004. Changes in fisheries discard rates and seabird communities. Nature, 427: 727–730.
- Wahl, T. R., and Heinemann, D. 1979. Seabirds and fishing vessels: co-occurrence and attraction. The Condor, 81: 390–396.
- Watkins, B. P., Petersen, S. L., and Ryan, P. G. 2008. Interactions between seabirds and deep-water hake trawl gear: an assessment of impacts in South African waters. Animal Conservation, 11: 247–254.
- Weimerskirch, H., Bertrand, S., Silva, J., Marques, J. C., and Goya, E. 2010. Use of social information in seabirds: compass rafts indicate the heading of food patches. PLoS One, 5: e9928.
- Woods, P. J., Bouchard, C., Holland, D. S., Punt, A. E., and Marteinsdóttir, G. 2015. Catch-quota balancing mechanisms in the Icelandic multi-species demersal fishery: are all species equal? Marine Policy, 55: 1–10.
- Zeller, D., Cashion, T., Palomares, M., and Pauly, D. 2018. Global marine fisheries discards: a synthesis of reconstructed data. Fish and Fisheries, 19: 30–39.
- Žydelis, R., Small, C., and French, G. 2013. The incidental catch of seabirds in gillnet fisheries: a global review. Biological Conservation, 162: 76–88.